AUTOMATING CONTROL

OVER SHAREPOINT

CONTENT

Protecting sensitive business content from security threats





Quest

The challenges of content security

The NSA security breach by Edward Snowden (much of it leaked from a SharePoint server) and a number of other high-profile system breaches in recent years have been a wake-up call for businesses to review their SharePoint security strategies. These attacks proved successful because privileged credentials were compromised and exploited. And the stakes are getting higher – perpetrators are no longer lone hackers, but organized groups, some allegedly sponsored by nation states.

Employees are often the weakest link when it comes to data and network vulnerability. Sending information to the wrong people or inadvertently attaching files to mass emails. Access privileges are particularly vulnerable. By gaining access to usernames and passwords (alarmingly, in the case of administrator credentials), many of which are shared or infrequently changed, hackers are able to access multiple systems across the organization. In addition, data is commonly stored in the wrong place, on a less secure system, or





incorrectly classified and tagged on a supposedly secure system.

Cloud-based applications are particularly vulnerable because administration and maintenance is often devolved from central IT. The cloud also brings with it a greater reliance on third-party vendors for support and maintenance – such access also needs to be monitored. Physical devices are also susceptible – unencrypted thumb drives can be lost, paper records may be improperly disposed of, and laptops can be easily stolen.

As users demand increased access to content within enterprise systems – from the office, from home, and on the move – IT must continue to deliver services quickly and cost-effectively, while keeping data secure. This requires an approach that balances productivity, cost, and the value of information.

Let's take a look at how SharePoint information governance is critical to reducing or eliminating vulnerabilities, the limitations of SharePoint out-of-the-box data protection tools, and a better way to implement SharePoint security.

Securing SharePoint

SharePoint protects critical business data in three ways:

- User authorization
- Content permissions
- User management

USER AUTHORIZATION

This determines a user's access to a given SharePoint system. The vast majority of SharePoint solutions use Microsoft Active Directory to maintain a list of authorized users. This is a central database that controls user access to core systems like Windows, business enterprise tools like SharePoint and other HR or finance tools like SAP or Salesforce.

Active Directory authorization can also be extended to the cloud for use on SharePoint online or Office 365. These cloud-based platforms also offer a "Share" feature which gives users outside of Active Directory authorization using a Microsoft-approved account of their own.

In exposing content to external users, administrators are forced to keep a watchful eye over content permissions – SharePoint's second layer of data protection.

CONTENT PERMISSIONS

Once authorized to access SharePoint, a user must be given permission to carry out specific tasks. Using the SharePoint permissions or security model, access can be granted across any scope of a SharePoint farm: web applications, site collections, sites, lists, folders and items.

Default permission levels are predefined sets of permissions that can be assigned to individual users, groups of users, or security groups, based on the functional requirements of the users and security considerations. SharePoint permission levels are defined at the site collection level and are inherited from the parent object by default. If needed, inheritance can be broken in order to apply unique permissions to an object.





Each of these permission levels are made up of a set of specific permissions that enable users to perform a set of related tasks, including:

- View items only
- · View, add, update and delete items
- · Add, edit and delete lists
- Create sites and pages
- · Browse user information
- Manage permissions

A site collection administrator can define custom permission levels, made up of one or more specific permissions like those above. These new levels can be applied to a user and to objects.

DEFAULT PERMISSION LEVELS AVAILABLE FOR TEAM SITES IN SHAREPOINT:

- View only Users are permitted to view application pages only.
- Limited access This permission level cannot be applied; instead it is automatically given to
 a parent object when users are given granular access to SharePoint objects within the parent.
 This allows users to access a specific list, document library, folder, list item or document, without
 granting access to the entire site.
- **Read** Users may view pages and list items and download documents.
- Contribute Users can manage personal views and edit items and user information. They can also delete versions in existing lists and add, remove and update personal Web Parts.
- Edit Users can manage lists.
- Design Users can view, update, delete, approve and customize items or pages in the
 website.
- Full control Users have full control of the website.




User management

SharePoint's third layer of data protection allows administrators to manage users directly or via groups. Managing users directly means exactly that — an administrator may grant specific users permission to access specific SharePoint objects (like a site or list). While this is easy to achieve in SharePoint, it can prove difficult to manage and maintain for large numbers of users.

Managing users via groups, however, involves applying permissions to the group, not individual users. Users can easily be added to or removed from the group, taking on or losing the relevant permissions. If permissions require modification, they are made to the specific group and applied to all users in that group.

MICROSOFT SUGGESTED SHAREPOINT GROUPS:

- Site visitors with read permission
- Site members with contribute permissions
- Site owners who get full control permissions



HOW SHAREPOINT FAILS TO PROTECT SENSITIVE BUSINESS CONTENT

As data breaches due to insider threats become more commonplace and more devastating in their consequences, security controls that aim to keep system administrators honest or from mistakenly putting the organization at risk have become increasingly important. However, SharePoint out-of-the-box tools are limited in four key areas:

- Site provisioning lacks controls
- Permissions model is unscalable
- · Centralized security and governance control
- · Location vs. content security and control

SITE PROVISIONING LACKS CONTROLS

Users, or groups of users, can be assigned relevant permissions to create sites and pages; however SharePoint offers little control over the site creation process. For example:

- Additional workflow processes cannot be invoked out-of-the-box to approve or deny new site requests. The situation is compounded by the fact that site owners can create an almost unlimited hierarchy of sub-sites at will.
- There is limited support for defining the nature of created sites. While
 it is possible to facilitate the creation of sites from a predefined list of
 templates, this process lacks nuanced control. Similarly site metadata,

content types and default permissions are difficult to govern and control within the default user model.

As a result of these limitations, many SharePoint systems quickly suffer from "site and content sprawl" where an ever-increasing number of sites and lists are created without proper control – potentially impacting the security of the content within them. Not only are the sites created without adhering to corporate governance rules, but they are often underutilized and left to do nothing but use up system resources

STANDARD PERMISSIONS MODEL IS INHERENTLY UNSCALABLE

As we have seen, permissions in SharePoint are object-based – meaning that permissions are assigned to a user or group and apply to objects such as a sites, lists, items or documents. SharePoint does not support an easy out-of-the-box method for checking the permissions of multiple objects (for example, a set of ten sites) in one pass. Instead, each object must be individually inspected.

In many ways SharePoint's native security model is optimized for team or collaboration sites. It does not adapt well to enterprise deployments where many users have broad access to multiple parts of the farm. The model is based entirely on static permissions, which then must be applied to individual users or groups of users. SharePoint groups help, but often Active Directory groups are also needed to achieve the desired results. This is a less than optimal solution since these groups can't be maintained in SharePoint itself. Moreover, the SharePoint interface provides zero visibility into the membership of each Active Directory group.

Some limitations of the standard SharePoint security model include:



- Manually mapping users or groups to permissions becomes time-consuming and expensive as the number of sites grows.
- There is often an explosion in the number of permissions when deploying SharePoint enterprise-wide. This is due to the granular levels at which permissions can be set (site collection, site, list and item) and the number of users.
- It is difficult to enforce enterprise-level policies on distributed
 SharePoint sites, particularly those created and managed by individual end users. For example, it can prove challenging to prevent external users from accessing resources marked "company confidential" in a consistent and tracked way.
- Specifying and enforcing permissions at a granular level is difficult
 and time-consuming to administer and maintain. For example, it is
 hard to enforce permissions on individual documents rather than the
 full document library.
- Preventing changes to previously agreed security policies is not possible. Initial implementation of the required level of control is one thing, but ensuring it endures over time is quite another.

A LACK OF CENTRAL CONTROL

Users can be assigned a mix of permission levels, granting them access to SharePoint functions as well as content – but the resulting security impacts can be challenging. For example, when a new user joins or an existing user changes roles within an organization their respective permissions must be manually configured or changed. This additional level of granularity increases the complexity of the task.

Similarly, SharePoint does not provide a centralized option for approving new site requests or ensuring that these sites adhere to correct policies

and governance rules. Instead, SharePoint features out-of-the-box permission management tools. These lack intuitiveness and must be used together or in very specific ways to achieve the desired results.

SharePoint out-of-the-box permission management tools include:

- Settings page For the most part, SharePoint security is managed through the Settings page within a specific site collection. Each SharePoint site has its own Settings page where users and groups can be managed. Libraries and lists have their own Settings pages. Unfortunately, access to these pages also grants access to a multitude of other configuration options, some which cannot be reversed once enabled.
- Central Administration The Central Administration console, a separate tool accessed via the browser, provides the ability to control a higher level of configuration options than those found in the Settings pages. These include enormously powerful settings such as making a SharePoint site accessible anonymously via the web.
 Central Administration also includes a number of useful analytical reports as well as overall administrator reports on health, search and timer jobs. These tools highlight how and when users interact with SharePoint and also allow administrators to enable settings for collecting more granular information at the content level.
- Powershell PowerShell, a text-driven command line language, is
 a highly technical tool which can be used to configure and report on
 SharePoint. It provides all of the advantages of a scripting tool, such
 as bulk administration and repeatable processes. The learning curve
 is extremely steep, however. All but the most technical of users may
 have difficulty mastering "cmdlets" (one of the building blocks of
 PowerShell) and overcoming the lack of a graphical user interface.





LOCATION VS. CONTENT SECURITY AND CONTROLS

Even if the previous issues with permissions management and site provisioning were resolved they would only mask another problem related to how we typically protect sensitive files. The majority of our efforts usually focus on securing access to a location rather than the content itself. But what if a document is moved, either deliberately or inadvertently to a less secure location?

There are technologies that exist that can secure the content itself - regardless of location. Microsoft has made improvements to their Rights Management capabilities and integrated Data Loss Prevention (DLP) capabilities within SharePoint Online.

These technologies apply access and usage rights that travel with the document or detect the nature of content within a document, for example if it contains Personally Identifiable Information (PII) such as dates of birth or Social Security Numbers. If PII is detected it will be possible to warn a user that information of this type has been added to a SharePoint Online site.

While this approach provides some benefits within Office 365, the options for SharePoint On-premises, particularly Data Loss Prevention, have been very limited.

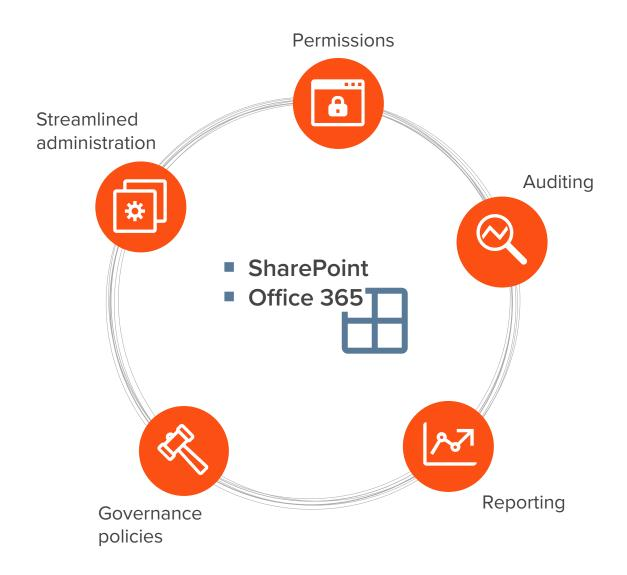
However, this is an area that many need to urgently address. The recent data breaches and the subsequent damage to the affected organizations – jobs, revenue, reputation losses, regulatory fines and more - have dramatically raised the profile of this issue.



Addressing security with Metalogix[®] ControlPoint

SharePoint offers an ad-hoc means to manage platform-wide security issues, with a number of out-of-the-box tools. However these tools are either limited in scope or too technical in nature. Users aren't going to stop using SharePoint just because its security system is challenged to keep up with cybercriminals and insider threats. But, by adding the right level of security, compliance and administration tools, organizations can achieve a winning combination.

Metalogix® ControlPoint offers the means to automate control of critical business data with its rich feature set and intuitive user interface. On-premises, cloud or hybrid SharePoint deployment? Single or multiple farms? ControlPoint is ideal for managing and administering them all from one place. ControlPoint is MSO-CAF certified and pre-approved by Microsoft for Office 365 dedicated environments.



If you're using SharePoint and are concerned about security threats, consider the benefits of ControlPoint:



CONTROLPOINT BENEFITS

While the basic process of creating sites in SharePoint is simple. Controlling site creation in an organized way, ensuring sites are created in line with governance policies, and ensuring the necessary permission and content settings is much less straightforward. Indeed properly controlled site provisioning is not supported by native SharePoint.

As a result, SharePoint systems often become sprawling and complex, with layer upon layer of sites and sub-sites. Central administrators struggle to keep on top of newly created content, if they are aware of it at all, and as a result lose control of security and governance.

End users, with relatively limited permissions can create endless subsites many of which are quickly left abandoned in an unknown state.

Each of these sites brings potential security risks. What content do they include? Is this content still needed? Who has access? Who owns the site, and do they even still work in the same team or company?

With Metalogix ControlPoint, site collections and sub-sites can be automatically provisioned. A provisioning profile can be set up to ensure all sites and site collections are set up with the correct templates, properties, and (optionally) governance policies. Site requests are then sent through an approval process workflow, which includes automatic emails when sites are approved, rejected, or edited.

Site provisioning helps to ensure newly created sites conform to the organization's standards and policies for structure, content, and metadata from the moment it's created. For example, a governance policy created by ControlPoint can contain rules that specify which site and site collection features are activated and others deactivated, if versioning is enabled on every list created in the site or if auditing is enabled and audit

reports are sent to business administrators on a daily basis. Used in conjunction with out-of-the-box site definitions and site templates, users can create sites that conform to a specific structure and particular SharePoint features are enabled and never changed by rogue administrators.

Site provisioning tools in ControlPoint help maintain SharePoint's intuitive site creation interface for end users, allowing them to request new sites and site collections directly from a SharePoint site. But it adds the control that enterprises need as systems grow and develop over longer periods of time.

CONFIDENTLY MANAGE PERMISSIONS

The most difficult part of managing SharePoint permissions is ensuring permission policy compliance and preventing security breaches and unauthorized access to sensitive content over time. This issue is even more relevant with the externally accessible "Share" feature of the latest versions of SharePoint.

As SharePoint environments grow, the complexity of permissions tends to increase exponentially. SharePoint groups are used sporadically, direct permissions create a confusing picture, and users move around departments or leave altogether. SharePoint offers no holistic view of these issues. ControlPoint does.

ControlPoint includes a variety of options that facilitate the management of SharePoint users, groups, and permissions. These actions are accessible from various levels in the hierarchy like a single site, a site collection, multiple site collections or even the entire farm.

ControlPoint can help drive long-term permission policy compliance. A single console is used to audit, clean up, and manage permissions and users across all sites, site collections and farms. It allows all aspects of



permissions to be analyzed and managed, no matter if they are directly assigned, inherite, or specifically granted via Active Directory or SharePoint Groups.

ControlPoint's policy enforcement function also automatically controls access privileges, versioning use, file upload limits, site quotas and site template use. Control can even be delegated to site administrators or power users.


ControlPoint now includes enhancements to its Policies feature, with new rules to prevent permission changes within SharePoint. Not only can actions be prevented, but notifications can be sent out if users attempt to do any of the following:

- Add or delete permissions
- Add, delete or update permissions levels
- Add, delete or update SharePoint groups
- Add or delete SharePoint group members
- Break or restore permissions inheritance

TAKE THE PAIN OUT OF AUDITING USERS

When rolling out a SharePoint environment, planning an upgrade, or performing a maintenance check it is important to understand who





has access to sensitive content. SharePoint's standard features don't provide information on who has access to what part of SharePoint structure or data.

The auditing features of ControlPoint ensure a quick response to any request of this nature. ControlPoint provides information on who has accessed sensitive content during a particular time period. ControlPoint's powerful auditing features take the pain out of complex and time-consuming compliance, auditing, and reporting tasks.

ControlPoint provides reports on everything from configuration changes to documents accessed or deleted. Each report contains granular details such as the date and time of the event, and the user responsible. It also provides the scope - whether it is a site collection, a site, a list, or a document (including a URL for each).

This information is key for organizations who need determine if users, either existing or those that no longer have access, are in compliance with governance plans and formal policies. ControlPoint can be used to check this data on an ad-hoc basis, or as part of a specific audit or security project. ControlPoint can also archive audit data for long term compliance.



IDENTIFY AND SECURE PERSONALLY IDENTIFIABLE INFORMATION (PII)

High profile data leaks of sensitive content such as PII highlight the need to provide adequate protection for this type of information. Relying solely on location-based security, i.e., only allowing PII to exist in certain sites or document libraries, is not sufficient as content can easily be copied or moved to different locations or new content containing PII could be uploaded in the wrong place.

ControlPoint and the Metalogix Sensitive Content Manager provide a new layer of security for PII by identifying where content of this type exists and provides SharePoint administrators with the tools they need to take action to secure this content.

Entire farms or discrete locations within SharePoint can be scanned for PII and content is classified based on the severity level of the information contained. Upon detection, content can be automatically quarantined, deleted or flagged for further action.

Sensitive Content Manager can also be deployed to automatically provide almost instantaneous detection of PII within newly added SharePoint content. ControlPoint provides SharePoint administrators with the tools they need to take a number of actions when PII is detected. Permissions reports can be run against the Sensitive Content Manager scan to check who has access to the content containing PII and corrective permissions management steps can be taken if a security risk is identified. ControlPoint also enables an administrator to run a report on who has recently accessed sensitive content.


Upon detection of content containing PII, the upload can be blocked or quarantined until approved by designated content reviewers.


Quest is redefining Data Loss Prevention for sensitive content such as PII in SharePoint both on premises and in the cloud. Powered by advanced machine learning technologies, Sensitive Content Manager surpasses existing data protection strategies and provides a far higher degree of accuracy for context aware identification, filtering and classification of content. Additionally the machine learning nature of the solution means that it is ready to go out-of-the-box and lengthy and expensive consultative configuration exercises such as rule definition typically required by other DLP solutions are not required.



How Metalogix ControlPoint addresses data loss prevention issues:

- The Site Provisioning functionality in ControlPoint is an easy way to automate the management of end user requests for new sites and sites collections.
- ControlPoint supports advanced management of user permissions. Quickly modify permissions across an entire farm, or from site-to-site. Permissions can be duplicated quickly between users, or automatically cleaned up. ControlPoint also supports backing up and restoring to site permissions, for pain-free migration tasks.
- ControlPoint can be used to prevent users from carrying out specific actions, like
 deleting documents or creating sub-sites. Notifications can inform administrators of any
 attempts at prohibited actions. ControlPoint supports additional policies over SharePoint
 farms, including the ability to prevent changes to permissions, like updating specific
 levels or groups.
- ControlPoint includes a number of auditing and governance features that provide a
 wealth of information that native SharePoint cannot match. This includes reports on
 configuration changes and document and content access. Reports include times and
 dates of relevant events, along with responsible users and the scope of SharePoint
 objects involved.
- ControlPoint and Sensitive Content Manager provide a highly accurate and flexible outof-the box solution for detecting PII inside SharePoint that can also be customized to
 meet specific client needs. The combined solution provides the ability to identify, track
 and secure documents using advanced neural network-powered machine learning,
 which enables a more robust level of contextual content awareness inside increasingly
 complex enterprise environments.





CONCLUSION

Protecting sensitive business content in SharePoint is no easy task. Not only does the standard authorization and permissions model allow a level of granularity that is difficult to manage in the long term, but native SharePoint offers little in the way of platform-wide user auditing. At the same time it is all too easy for end users, with the right permissions, to create sites and sub-sites with little in the way of provisioning control. The end result is all too often a sprawling hierarchy that doesn't comply with any form of governance.

Visit <u>quest.com/metalogix</u> for more information on the full suite of Metalogix solutions that can help you secure your SharePoint content.



ABOUT QUEST

Quest provides software solutions for the rapidly-changing world of enterprise IT. We help simplify the challenges caused by data explosion, cloud expansion, hybrid datacenters, security threats and regulatory requirements. We're a global provider to 130,000 companies across 100 countries, including 95% of the Fortune 500 and 90% of the Global 1000. Since 1987, we've built a portfolio of solutions which now includes database management, data protection, identity and access management, Microsoft platform management and unified endpoint management. With Quest, organizations spend less time on IT administration and more time on business innovation. For more information, visit www.quest.com.

If you have any questions regarding your potential use of this material, contact:

Quest Software Inc.

Attn: LEGAL Dept

4 Polaris Way

Aliso Viejo, CA 92656

Refer to our website (www.quest.com) for regional and international office information.

© 2019 Quest Software Inc. ALL RIGHTS RESERVED.

This guide contains proprietary information protected by copyright. The software described in this guide is furnished under a software license or nondisclosure agreement. This software may be used or copied only in accordance with the terms of the applicable agreement. No part of this guide may be reproduced or transmitted in any form or by any means, electronic or mechanical, including photocopying and recording for any purpose other than the purchaser's personal use without the written permission of Quest Software Inc.

The information in this document is provided in connection with Quest Software products. No license, express or implied, by estoppel or otherwise, to any intellectual property right is granted by this document or in connection with the sale of Quest Software products. EXCEPT AS SET FORTH IN THE TERMS AND CONDITIONS AS SPECIFIED IN THE LICENSE AGREEMENT FOR THIS PRODUCT, QUEST SOFTWARE ASSUMES NO LIABILITY WHATSOEVER AND DISCLAIMS ANY EXPRESS, IMPLIED OR STATUTORY WARRANTY RELATING TO ITS PRODUCTS INCLUDING. BUT NOT LIMITED TO. THE IMPLIED WARRANTY OF MERCHANTABILITY, FITNESS FOR A PARTICULAR PURPOSE, OR NON-INFRINGEMENT. IN NO EVENT SHALL QUEST SOFTWARE BE LIABLE FOR ANY DIRECT, INDIRECT, CONSEQUENTIAL, PUNITIVE, SPECIAL OR INCIDENTAL DAMAGES (INCLUDING, WITHOUT LIMITATION, DAMAGES FOR LOSS OF PROFITS, BUSINESS INTERRUPTION OR LOSS OF INFORMATION) ARISING OUT OF THE USE OR INABILITY TO USE THIS DOCUMENT. EVEN IF QUEST SOFTWARE HAS BEEN ADVISED OF THE POSSIBILITY OF SUCH DAMAGES. Quest Software makes no representations or warranties with respect to the accuracy or completeness of the contents of this document and reserves the right to make changes to specifications and product descriptions at any time without notice. Quest Software does not make any commitment to update the information contained in this document

Patents

Quest Software is proud of our advanced technology. Patents and pending patents may apply to this product. For the most current information about applicable patents for this product, please visit our website at www.quest.com/legal

Trademarks

Quest, Metalogix and the Quest logo are trademarks and registered trademarks of Quest Software Inc. For a complete list of Quest marks, visit www.quest.com/legal/trademark-information.aspx. All other trademarks are property of their respective owners.

 ${\tt Ebook-Automating Control SPC} on tent-{\tt US-GM-41045}$

